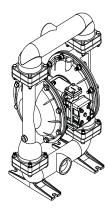
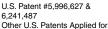


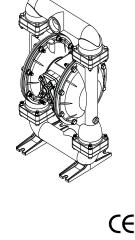
Quality System ISO9001 Certified

Environmental Management System ISO14001 Certified









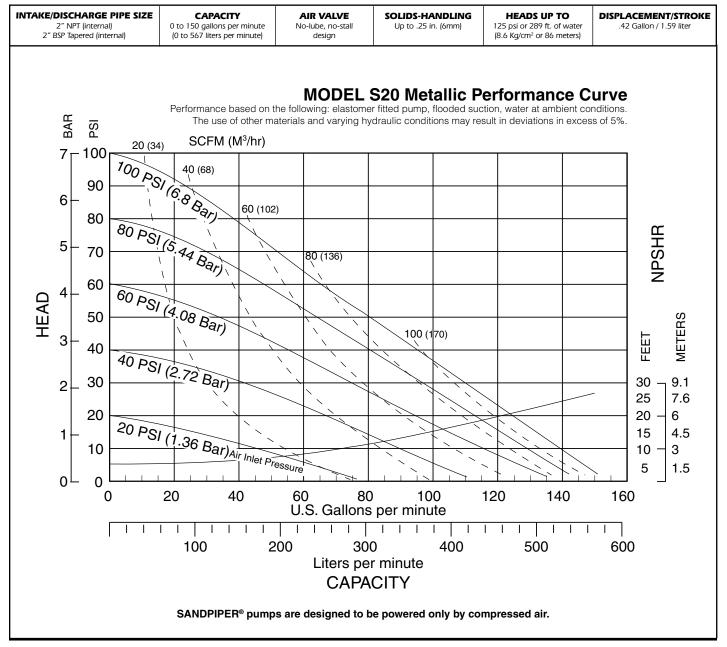




\$20 Metallic Design Level 1 Ball Valve

Air-Operated Double Diaphragm Pump

ENGINEERING, PERFORMANCE & CONSTRUCTION DATA



s20mdl1ds-REV0508 Model S20 Metallic Page 1

Explanation of Pump Nomenclature

S20 Metallic · Design Level 1 · Ball Valve

MODEL	Pump Brand	Pump Size	Check Valve Type	Design Level	Wetted Material	Diaphragm/ Check Valve Materials	Check Valve Seat	Non-Wetted Material Options	Porting Options	Pump Style	Pump Options	Shipping Kit Options	Weight lbs. (kg)
S20B1ABBANS000.	S	20	В	1	Α	В	В	Α	N	S	0	00.	63 (31)
S20B1AEEANS000.	S	20	В	1	Α	Е	Е	Α	N	S	0	00.	63 (31)
S20B1AGTANS000.	S	20	В	1	Α	G	Т	Α	N	S	0	00.	63 (31)
S20B1ANNANS000.	S	20	В	1	Α	N	N	Α	N	S	0	00.	63 (31)
S20B1A1EANS000.	S	20	В	1	Α	1	Е	Α	N	S	0	00.	63 (31)
S20B1ACTANS000.	S	20	В	1	Α	С	Т	Α	N	S	0	00.	63 (31)
S20B1IBBANS000.	S	20	В	1	I	В	В	Α	N	S	0	00.	129 (59)
S20B1IEEANS000.	S	20	В	1	I	Е	Е	Α	N	S	0	00.	129 (59)
S20B1IGTANS000.	S	20	В	1	I	G	Т	Α	N	S	0	00.	129 (59)
S20B1INNANS000.	S	20	В	1	I	N	Ν	Α	N	S	0	00.	129 (59)
S20B1I1EANS000.	S	20	В	1	I	1	Е	Α	N	S	0	00.	129 (59)
S20B1ICTANS000.	S	20	В	1	I	С	Т	Α	N	S	0	00.	129 (59)
S20B1IEEANS000.	S	20	В	1	I	Е	Е	Α	N	S	0	00.	129 (59)
S20B1SBBANS000.	S	20	В	1	S	В	В	Α	N	S	0	00.	114 (52)
S20B1SGTANS000.	S	20	В	1	S	G	Т	Α	N	S	0	00.	114 (52)
S20B1SNNANS000.	S	20	В	1	S	N	N	Α	N	S	0	00.	114 (52)
S20B1S1EANS000.	S	20	В	1	S	1	Е	Α	N	S	0	00.	114 (52)
S20B1SCTANS000.	S	20	В	1	S	С	Т	Α	N	S	0	00.	114 (52)

Pump Brand

S= SANDPIPER®

Pump Size

20= 2"

Check Valve Type

B= Ball

Design Level

1= Design Level

Wetted Material

A= Aluminum

I = Cast Iron

S= Stainless Steel

H= Alloy C

Diaphragm Check Valve Materials

1= Santoprene/Santoprene

2= PTFE-Santoprene/PTFE

B= Nitrile/Nitrile C= FKM/PTFE

E= EPDM/EPDM

I = EPDM/Santoprene

G= PTFE-Neoprene/PTFE

N= Neoprene/Neoprene

Z= One-Piece Bonded/PTFE

Check Valve Seat

A= Aluminum

B= Nitrile

C= Carbon Steel

E= EPDM

Check Valve Seat Cont.

N= Neoprene

S= Stainless Steel

T= PTFE

V= FKM

Non-Wetted Material Options

A= Painted Aluminum

I = Cast Iron

J= Painted Aluminum w/PTFE Coated Hardware

S= Stainless Steel with

Stainless Steel Hardware Y= Painted Aluminum with

Stainless Steel Hardware

Z= Cast Iron with Stainless Steel Hardware

Porting Options

N= NPT Threads

B= BSP (Tapered) Threads

R= Raised Face 150# Threaded ANSI Flange

Pump Style

S= Standard

Pump Options

0= None

1= Sound Dampening Muffler

2= Mesh Muffler

3= High temperature Air Valve w/Integral Muffler 4= High temperature Air Valve w/Sound Dampening Muffler

5= High temperature Air Valve w/Mesh Muffler

▲ 6= Metal Muffler

7= Metal Muffler w/Grounding Cable

Kit Options

♠ 00.= None

P0.= 10-30VDC Pulse Output Kit

P1.= Intrinsically-Safe 5-30VDC,110/120VAC, 220/240VAC Pulse Output Kit

P2.= 110/120 or 220/240VAC Pulse Output Kit

E0.= Solenoid Kit with 24VDC Coil

▲ E1.= Solenoid Kit with 24VDC Explosion-Proof Coil

E2.= Solenoid Kit with 24VAC/12VDC Coil

E3.= Solenoid Kit with 12VDC Explosion-Proof Coil

E4.= Solenoid Kit with 110VAC Coil

E5.= Solenoid Kit with 110VAC, 60 Hz
Explosion-Proof Coil

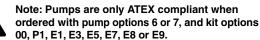
E6.= Solenoid Kit with 220VAC Coil

E7.= Solenoid Kit with 220VAC, 60 Hz
Explosion-Proof Coil

▲ E8.= Solenoid Kit with 110VAC, 50 Hz Explosion-Proof Coil

▲ E9.= Solenoid Kit with 230VAC, 50 Hz Explosion-Proof Coil

SP.= Stroke Indicator Pins





s20mdl1ds-REV0508 Model S20 Metallic Page 2



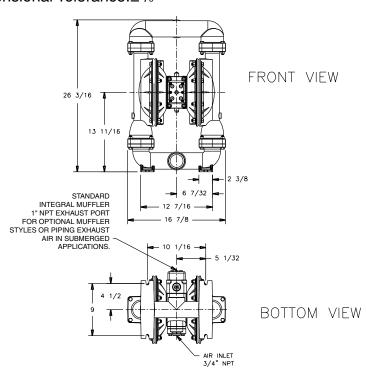
A CAUTION! Operating temperature limitations are as follows:

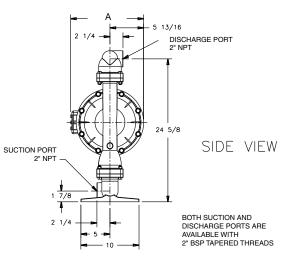
	Operating Temperatures				
Materials	Maximum	Minimum			
Nitrile: General purpose, oil-resistant. Shows good solvent, oil, water and hydraulic fluid resistance. Should not be used with highly polar solvents like acetone and MEK, ozone, chlorinated hydrocarbons and nitro hydrocarbons.	190°F 88°C	-10°F -23°C			
EPDM: Shows very good water and chemical resistance. Has poor resistance to oil and solvents, but is fair in ketones and alcohols.	280°F 138°C	-40°F -40°C			
Neoprene: All purpose. Resistant to vegetable oil. Generally not affected by moderate chemicals, fats, greases and many oils and solvents. Generally attacked by strong oxidizing acids, ketones, esters, nitro hydrocarbons and chlorinated aromatic hydrocarbons.	200°F 93°C	-10°F -23°C			
Santoprene®: Injection molded thermoplastic elastomer with no fabric layer. Long mechanical flex life. Excellent abrasion resistance.	275°F 135°C	-40°F -40°C			
Virgin PTFE: Chemically inert, virtually impervious. Very few chemicals are known to react chemically with PTFE: molten alkali metals, turbulent liquid or gaseous fluorine and a few fluoro-chemicals such as chlorine trifluoride or oxygen difluoride which readily liberate free fluorine at elevated temperatures.	220°F 104°C	-35°F -37°C			
FKM (Fluorocarbon): Shows good resistance to a wide range of oils and solvents; especially all aliphatic, aromatic and halogenated hydrocarbons, acids, animal and vegetable oils. Hot water or hot aqueous solutions (over 70°F) will attack FKM.	350°F 177°C	-40°F -40°C			
Polypropylene:	180°F 82°C	32°F 0°C			

For specific applications, always consult The Warren Rupp Chemical Resistance Chart

Dimensions: S20 Metallic

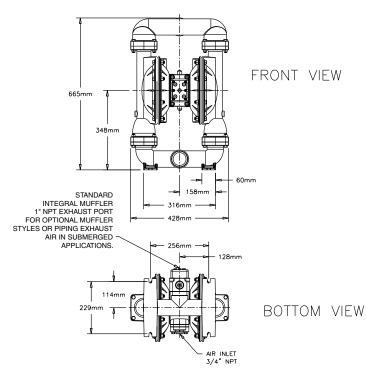
Dimensions in Inches Dimensional Tolerance:±1/8"

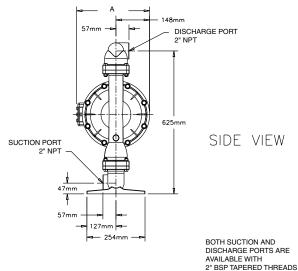




Dimension	A	В	С	D	E	F
Integral Muffler	12 19/32					
Pulse Output Kit	12 19/32					
Aluminum		24 5/8	1 7/8	5/16	13 11/16	26 3/16
Stainless Steel		24 3/4	2	7/16	13 13/16	26 5/16
Mesh Muffler	15 1/8					
Sound Dampening Muffler	15 1/8					
Metal Muffler	14 11/16					

Dimensions in Millimeters Dimensional Tolerance:± 3mm





Dimension	A	В	С	D	E	F
Integral Muffler	320					
Pulse Output Kit	320					
Aluminum		625	47	8	348	665
Stainless Steel		629	51	12	351	669
Mesh Muffler	384					
Sound Dampening Muffler	384					
Metal Muffler	373					

s20mdl1ds-REV0508 Model S20 Metallic Page 4